

RADIANT MOBILE

MODEL NO JPSRM-01

Hand-poured, rippled glass crystal puddles suspended on custom-machined hardware and rigid, linear structure, illuminated by integrated, refracting light

AS SHOWN (IN PHOTO)

6 glass pieces, 3 tiers - approx. dimensions $60\text{"W} \times 60\text{"D} \times 31\text{"H}$ Glass - clear crystal with iridesence Metal - oil rubbed blackened steel

DIMENSIONS

Available in four sizes:

4 glass pieces, 2 tiers - approx. dimensions $48\text{"W} \times 48\text{"D} \times 18\text{"H}$ 4 glass pieces, 2 tiers - approx. dimensions 72"W x 36"D x 18"H 6 glass pieces, 3 tiers - approx. dimensions 60"W x 60"D x 31"H $\,$ 6 glass pieces, 3 tiers - approx. dimensions 84"W x 48"D x 31"H

Glass - large approx. 12.5"W x 11.5"D x .75"H small approx. 11"W x 10"D x .75"H

Glass dimensions may vary slightly due to hand-poured process

ELECTRICAL

Integrated LED 2700K, 2W per glass, 50,000hrs average life Driver onboard 120-277VAC universal input Dimmable: Triac, ELV, 0-10V Requires 4" x 2-1/8"D octagon junction box

AVAILABLE FINISHES

Glass - clear crystal, clear crystal with iridescence

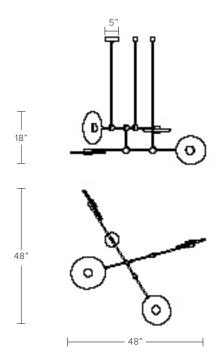
Metal - oil rubbed blackened steel, light oil rubbed blackened steel, burnished silver, brushed silver, brushed brass

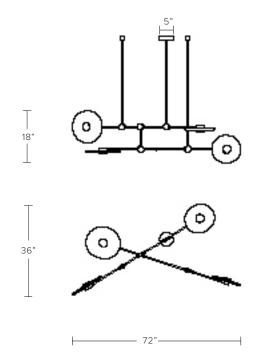
ADDITIONAL NOTES

Lead time is 8-10 weeks. This fixture has minimum OAD requirements - please contact us for additional information.

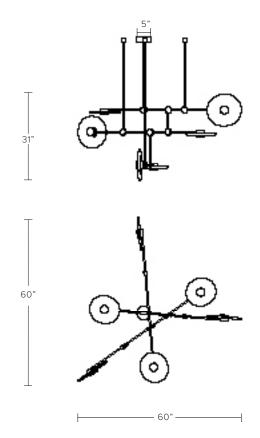
UL listed







6 PIECE, 3 TIER 60"W X 60"D X 31"H



6 PIECE, 3 TIER 84"W X 48"D X 31"H

